

AGENDA Introduction Jazz Pharmaceuticals Analysts view Growth Revenue Earnings SSG Preparation Summary

ر



Disclaimer

- The information in this presentation is for educational purposes only and is not intended to be a recommendation to purchase or sell any of the stocks, mutual funds, or other securities that may be referenced. The securities of companies referenced or featured in the seminar materials are for illustrative purposes only and are not to be considered endorsed or recommended for purchase or sale by BetterInvesting TM. National Association of Investors Corporation ("BI"). The views expressed are those of the instructors, commentators, guests and participants, as the case may be, and do not necessarily represent those of BetterInvesting TM. Investors should conduct their own review and analysis of any company of interest before making an investment decision.
- Securities discussed may be held by the instructors in their own personal portfolios or in those of their clients. Bl presenters and volunteers are held to a strict code of conduct that precludes benefiting financially from educational presentations or public activities via any BetterInvesting programs, events and/or educational sessions in which they participate. Any violation is strictly prohibited and should be reported to the CEO of BetterInvesting or the Director of Chapter Relations.
- This presentation may contain images of websites and products or services not endorsed by BetterInvesting. The presenter is not endorsing or promoting the use of these websites, products or services.
- · This session is being recorded for future use.

Pocky Mountain Chapter's Small Talk

2/12/2019

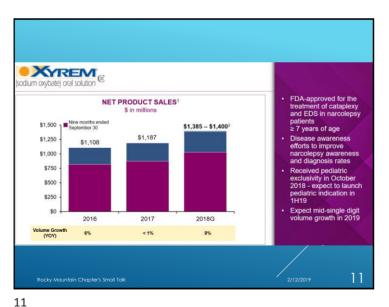
6



7

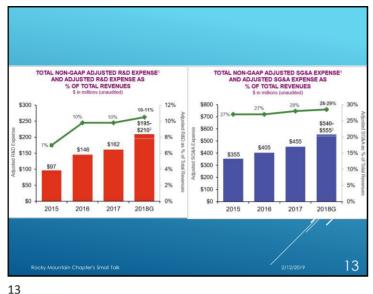



9



of sleep and hematology/oncology • **Defitelio**: For treatment of adult and pediatric patients with hepatic veno-occlusive disease, or VOD. • Vyxeos: For the treatment of adults with acute myeloid leukemia, or AML 10



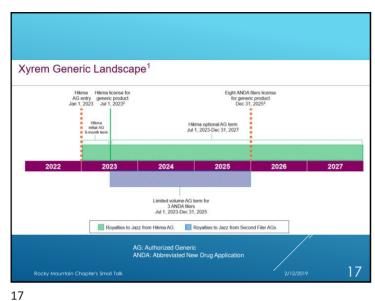





Financial Execution NET CASH PROVIDED BY OPERATING TOTAL REVENUES NON-GAAP ADJUSTED NET INCOME PER DILUTED SHARE **ACTIVITIES**¹ 2015 2016 2017 2018G - 11.2% 3 YR CAGR³ -12.4% 3 YR CAGR3 = 14



2/12/2019 Jazz Pharmaceuticals, plc





Growing Opportunities DISCIPLINED CAPITAL STRONG FINANCIAL DIVERSE AND ALLOCATION TO OPTIMIZE EXECUTION GROWING PIPELINE SHAREHOLDER RETURNS 2018G revenues of \$1.9B¹ · Multiple late- and mid-stage · \$4.4B deployed in corporate assets development transactions Doubling of revenues since 2012 over past 5 years · Growing early-stage opportunities . \$1.1B invested in share Non-GAAP adjusted net repurchases since 2013 · Potential to drive significant income CAGR of 15% growth · \$660M in R&D investments (2013-2017)2,5 since 20134,5 \$2.5B of cash generation (2013-2017)3

18

PRE-CLINICAL	PHASE 1	PHASE 2	PHASE 3	REGULATORY
Oxybate Once Nightly Formulation	Vyxeos + gemfuzumab ³ R/R AML or HMA Failure MDS	Solriamfetol EDS PD	JZP-258 Cataplexy & EDS in narcolepsy	Solriamfetol U.S. EDS in OSA and Narcolepsy
CombiPlex Solid tumors candidate I	Vyxeos + venetoclax ² Low Intensity Dosing for unfit AML	Defitelio Prevention of aGvHD	JZP-258 Idiopathic hypersomnia	Solriamfetol EU EDS in OSA and Narcolepsy
CombiPlex Hem/Onc exploratory activities	IMGN7791 CD33+ AML	Defitelio Treatment of TA-TMA ²	Defitelio Prevention of VOD	
Asparaginase NLL/other heme malignancies	IMGN632 ¹ Hematological malignancies	Defitelio Prevention of CAR-T associated neurotoxicity ²	Vyxeos AML or HR-MDS (AML19) ⁴	
Recomb. Pegaspargase ¹ Hematological malignancies		Vyxeos + veneloclax ³ de novo or R/R AML	Vyxeos AML or HR-MDS (AML18) ⁴	
Defitelio Exploratory activities		Vyxeos MDS ^{2,4}		
Exosome NRAS candidate ⁵ Hematological malignancies		Vyxeos R/R AML ⁴		
Exosome STAT3 candidate ⁵ Hematological malignancies	i	Name of the last o		SLEEP
Exosome-based candidates ⁵ Solid tumors/Hematological malignancies				HEMATOLOGY/ONCOL



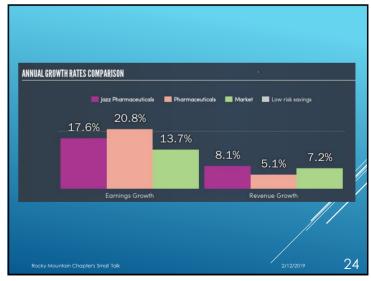
21



Manifest Investing (Value Line) View Top In Healthcare Top In Biotechnology Ticker Quality PAR Quality PAR JAZZ 97 17.8% 17.8% ALGN 14.8% CBPO MD 17.1% UTHR 11.6% 78 16.0% REGN 69 13.7% LMAT AMGN 91 8.1% Healthcare: Biotechnology Proj Yield Fin Str EPS Stab Quality PAR Symbol Net Margin Growth Proj P/E Price 97 17.6% Jazz Pharmaceuticals 12.0 \$186.18 Amgen AMGN 43.1% 2.4% 7.7% Novo Nordisk 88 NVO 38.3% 17.0 \$48.55 BIIB 35.4% 16.0 \$334.07 9.3% United Therapeutics UTHR 42.5% 12.0 \$116.88 0.0% 91% 78 11.6% 22

22

24




2/12/2019 Jazz Pharmaceuticals, plc



SWOT Excellent Cash Flow Weaknesses
 Overreliance on Xyrem • Opportunities Cooperative joint ventures • Threats Gov't crackdown on pricesCompetition 26 26








FOLL

5 Yr. Earnings Growth Rate

1. Analyst Consensus: 12.4%
2. Q3 2018: 134%
3. Historical: 26%
4. Historical latest year: 24.4%
5. Value Line: 13.5%

29



Level of Confidence in Analysis

1. Very High (U/D 2)
2. High (U/D 3)
3. Average (U/D 3)
4. Low (U/D 5)
5. Very Low (U/D > 7)

32

Small Talk, Rocky Mountain Chapter, BetterInvesting



